

Wiring base

DESCRIPTION

The wiring base S98 is equipped with screw terminals and provides utmost flexibility of electrical wiring due to its variety of cable entry points

CONSTRUCTIONAL FEATURES

- 3 earth terminals with additional terminal for burner earthing
- 3 neutral terminals with internal permanent connection to neutral terminal: • terminal 8 (\$98)
 - terminal 7 (S98 N7)
- 2 spare auxiliary terminals (S1 and S2)
- 3 extra terminals A, B and C (S98-12-pin only)
- 2 slide-in plates and 2 easy-knockout holes, plus 2 easyknockout holes in the bottom of the base faciliate the wiring

The digital burner control boxes should be installed on S 98 12-pin wiring bases, which features beside the extra terminals B and C - to be used by some controls only - the extra terminal A for the remote reset/lockout function.



Note:

To assist trouble free operation the main neutral connection terminal in the wiring base - which is also the connection to the control box - must be fully tightened.

The terminal screws are already in their open position and have only to be tightened after the wire has been put into the termial

TECHNICAL DATA

Recommended ambient temperature Operating voltage Weight Mounting position any

Protection class with installed control box

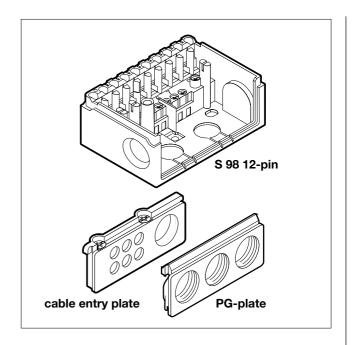
Designed according max. load per terminal

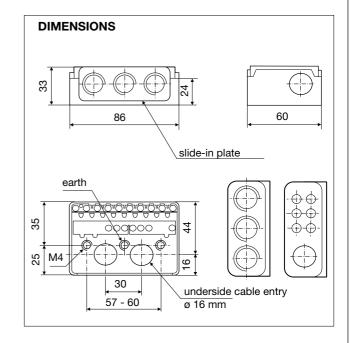
screw head/ tool max. torque

-20 °C...+60 °C max. 300V approx. 70g

IP 40

EN 60730, EN 60335 see the specification of the control box Philips size 1 0.5 Nm



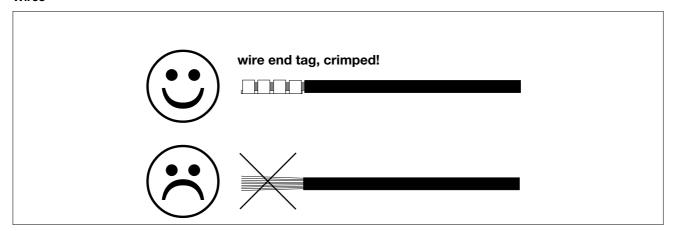


APPLICATION RANGE

	Item no.	equipped with	replacing	to be used with
wiring base	75300	terminals 1-9	701 ABEN	TF, TTO, MMx, DKx
9-pin		2 spare terminals S1/S2		without extra terminals A, B and C
wiring base	75330	terminals 1-9	701 ABEN	TF, TTO, MMx, DKx
9-pin ABC		5 spare terminals S1/S2/A/B/C		without extra terminals A, B and C
wiring base	75310	terminals 1-9, A, B, C and	701 TTG EN	TF, TTO, MMx, DKx, DMx
12-pin		2 spare terminals S1/S2	701 TTG FN	with extra terminals A, B and C
wiring base	75320	terminals 1-9	701 ABEN 7	TF974/976
N7		2 spare terminals S1/S2		
wiring base	75340	terminals 1-9, B, C and	701 TTG FNGH	TF, TTO, MMx, DKx
11-pin A		3 spare terminals S1/S2/A		without extra terminals A
				with extra terminals B and C

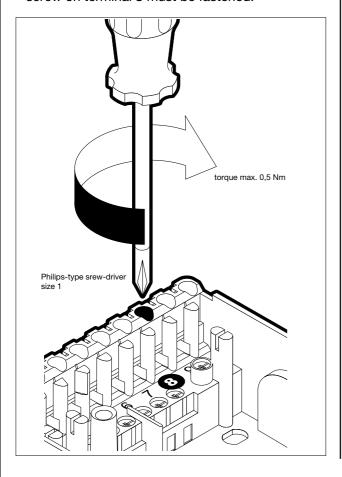
INSTRUCTION NOTES

Wires



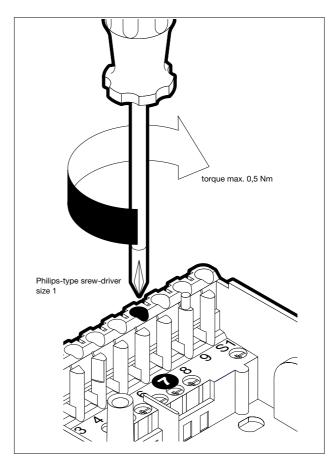
Wiring base S98

• screw on terminal 8 must be fastened!



Wiring base S98 N7 (TF 97 x)

• screw on terminal 7 must be fastened!



ACCESSORIES

ITEM

Insert plate optional

DESIGNATION

PG-plate Cable entry plate ITEM NO.

70502 70503

Specifications subject to change without notice

