


Damper actuator for operating air control dampers in ventilation and air-conditioning systems for building services installations

- For air dampers up to approx. 8 m²
- Torque 40 Nm
- Nominal voltage AC 100 ... 230 V
- Control: Open-close (not made for 3-point applications)



Technical data			
Electrical data	Nominal voltage		AC 100 240 V, 50/60 Hz
	Nominal voltage range		AC 85 265 V
	Power consumption	In operation	5 W @ nominal torque
		At rest	2.5 W
		For wire sizing	9 VA
	Connection		Terminals 4 mm ² (Kabel Ø 4 10 mm, three-core)
Functional data	Torque (nominal torque)		Min. 40 Nm @ nominal voltage
	Direction of rotation		Reversible with switch 0 resp. 1
	Manual override		Gearing latch disengaged with push-button, can be locked
	Angle of rotation		Max. 95°⊲, limited on both sides by means of adjustable, mechanical end stops
	Running time		150 s / 90°∢
	Sound power level		Max. 45 dB (A)
	Position indication		Mechanical, pluggable
Safety	Protection class		II Totally insulated □
	Degree of protection		IP54 in any mounting position
			NEMA2, UL Enclosure Type 2
	EMC		CE according to 2004/108/EC
	Low-voltage directive		CE according to 2006/95/EC
	Certification		cULus according to UL 60730-1A and UL 60730-2-14 and CAN/CSA E60730-01:02
	Mode of operation Rated impulse voltage Control pollution degree		Certified to IEC/EN 60730-1 and IEC/EN 60730-2-14
			Type 1 (EN 60730-1)
			2.5 kV (EN 60730-1)
			3 (EN 60730-1)
	Ambient temperature		−30 +50 °C
	Non-operating tempe	rature	−40 +80 ° C
	Ambient humidity		95% r.H., non-condensating (EN 60730-1)
	Maintenance		Maintenance-free
Dimensions / Weight	Dimensions		See «Dimensions» on page 2
· ·	Weight		Approx. 1.7 kg

Safety notes



- This actuator is not allowed to be used outside the specified field of application, especially in aircraft or in any other airborne means of transport.
- · Caution: Power supply voltage!
- It may only be installed by suitably trained personnel. Any legal regulations or regulations issued by authorities must be observed during assembly.
- The device may only be opened at the manufacturer's site. It does not contain any parts that can be replaced or repaired by the user.
- When calculating the required torque, the specifications supplied by the damper manufacturers (cross section, design, installation site), and the air flow conditions must be observed.
- The device contains electrical and electronic components and is not allowed to be disposed
 of as household refuse. All locally valid regulations and requirements must be observed.



Product features

Simple direct mounting on the damper spindle with a universal spindle clamp, supplied with an Simple direct mounting

anti-rotation strap to prevent the actuator from rotating.

Manual override with push-button possible (the gear is disengaged for as long as the button is Manual override

pressed or remains locked).

Adjustable angle of rotation Adjustable angle of rotation with mechanical end stops.

High functional reliability The actuator is overload-proof, requires no limit switches and automatically stops when the end

stop is reached.

Accessories

	Description	Data sheet
Electrical accessories Auxiliary switch SA		T2 - SA
	Feedback potentiometer P.A	T2 - PA
Mechanical accessories	Various accessories (damper and actuator crank arms, anti-rotation strap etc.)	T2 - 7-GMA

Electrical installation

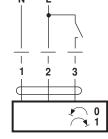
Wiring diagrams

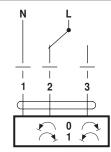
Note

• Caution: Power supply voltage!

Dimensions [mm]

• Parallel connection of other actuators possible. Note performance data for supply.



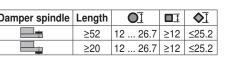


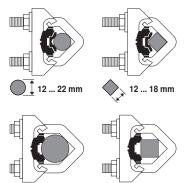
Direction of rotation



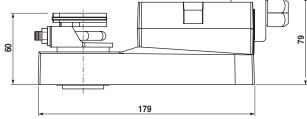


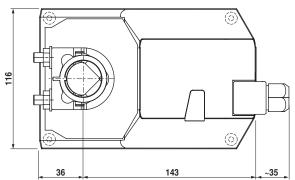


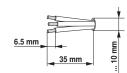




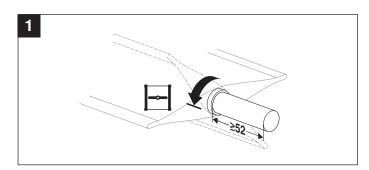
22 ... 26.7 mm

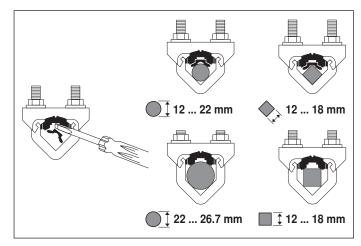


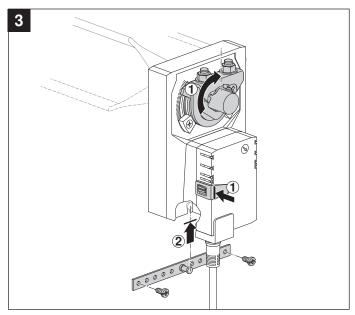


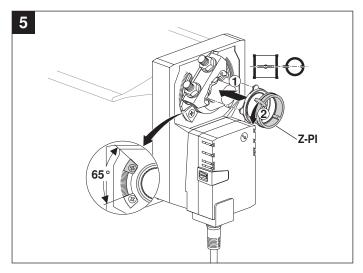


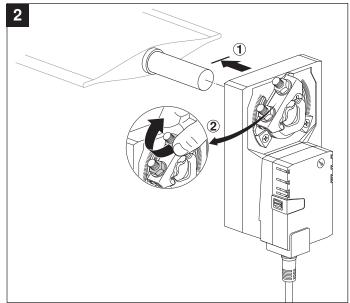
BELIMO°

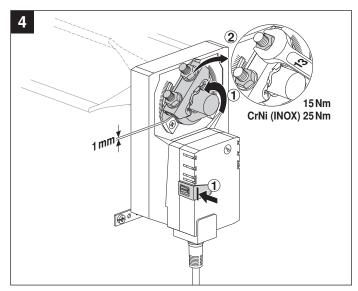


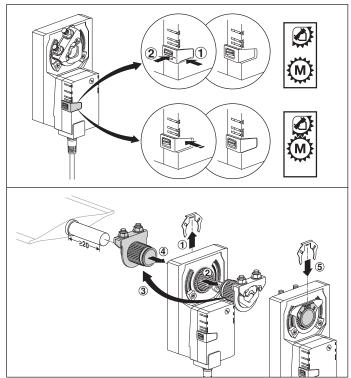






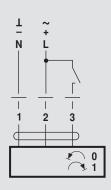


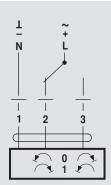






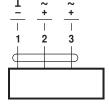






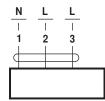


AC 24 V / DC 24 V



GM24A..

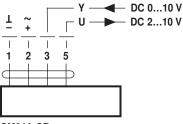
AC 100 ... 240 V



GM230A..



AC 24 V / DC 24 V



GM24A-SR.. GM24A-MF..

